# EVF-1152S/94

Single 15" Two-Way 90° x 40° Full-Range Loudspeaker System



#### **Key Features:**

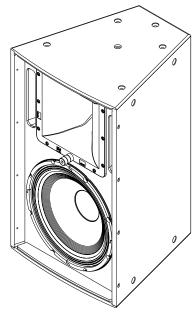
- ND2B 2" (51mm) Diaphragm, 1.4" (36mm) Exit Pure Titanium Compression Driver
- SMX2151 15" (381mm) LF Transducer with Fully Symmetric Drive
- Advanced 4<sup>th</sup> Order Crossover Network with HF Protection
- Coverage Pattern: 90° x 40° Constant Directivity<sup>™</sup> 12" Rotatable Waveguide
- 101 dB Sensitivity, 134 dB Maximum SPL
- System Rating: 500W Continuous, (2000W Peak)
- Active Rating: LF400W/HF40W Continuous (1600W/160W Peak)
- (22) M10 Threaded Suspension Points
- PI Version Available with Gland Nut and Stainless Steel Grille

#### **General Description:**

The Electro-Voice® EVF-1152S/94 is a high power, 2-way loudspeaker system that can be used in a variety of applications where high quality sound reinforcement is required in a compact, lightweight package.

The EVF-1152S/94 utilizes the ND2B, a high output 2" titanium compression driver, coupled to a Constant Directivity™ 90° x 40° waveguide. The SMX2151 15" woofer used FEA optimization for motor, suspension, and electrical design for very low distortion, high efficiency, and maximum intelligibility at high SPL levels. The crossover uses steep 24 dB/octave slopes with equalization for very smooth response in vocal range, linear off-axis response, and a protection circuit for long term reliability.

The EVF-1152S/94 features make it ideal for many fixed install applications. The trapezoidal enclosure is constructed out of weather resistant birch, and coated with EVCoat<sup>™</sup> for maximum protection from the elements. The unique acoustic and rigging design allows for vertical and horizontal clusters to be built using any combination of loudspeakers from the entire EVF & EVH Series, with 7 horn patterns to choose from and an assortment of Low Frequency and subwoofer loudspeakers, it gives you the tools to maximize flexibility of system design, no matter what the application and budget. The innovative input panel provides choice of phoenix style connector (included in all standard models) or the ability to add; a dual NL4 type connector cover plate or gland nut cover plate (for weatherizing applications). An externally accessible jumper selects passive or active operation. An available 70.7/100 Volt transformer kit simply mounts to the input panel for use in distributed systems. All these features give you the flexibility to do a large range of venues with fewer items in inventory and quickly support your customer's requirements.

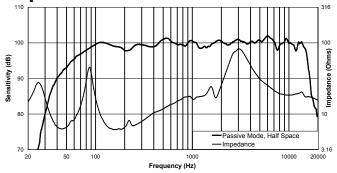


#### **Technical Specifications:**

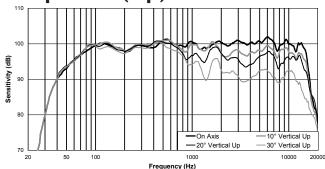
| Freq. Response <sup>1</sup> (-3 dB): | 70 Hz - 14 kHz  |  |
|--------------------------------------|---|--|
| Freq. Range <sup>1</sup> (-10 dB):   | 41 Hz - 18 kHz  |  |
| Rec. Hipass Frequency:               | 45 Hz   |  |
| Axial Sensitivity:                   | 101 dB (1W/1m)  |  |
| Max. Calculated SPL:                 | 134 dB  |  |
| Horizontal Coverage:                 | 90° (or 40°)  |  |
| Vertical Coverage:                   | 40° (or 90°)  |  |
| Power Handling:                      | 500W Continuous, 2000W Peak   |  |
| LF Transducer:                       | SMX2151, 15 in (381mm) Driver   |  |
| HF Transducer:                       | ND2B, 2 in (51mm) Diaphragm<br>Compression Driver                     |  |
| Crossover Frequency:                 | 1450 Hz   |  |
| Nominal Impedance:                   | 8 Ohms  |  |
| Minimum Impedance:                   | 6.0 Ohms  |  |
| Connectors:                          | (2) 4 Contact 10<br>AWG Phoenix/<br>EuroBlock Style<br>Screw Terminal | <u>PI Version -</u><br>Gland Nut with<br>Included Input<br>Panel Cover |
| Enclosure Material:                  | 13 Ply Weather Resistant Birch  |  |
| Grille:                              | 16 GA Galva-<br>nneal, Powder-<br>coat, with Rotat-<br>able Logo      | PI Version -<br>Stainless Steel<br>with Hydropho-<br>bic Cloth         |
| Suspension:                          | (22) M10 Threaded Points  |  |
| Dimensions (H x W x D):              | 30.26" x 18.50" x 18.37"<br>(768.6mm x 469.8mm x 466.6mm)             |  |
| Net Weight:                          | 70.9 lb (32.1 kg)   |  |
| Shipping Weight:                     | 81.2 lb (36.8 kg)   |  |
| <sup>1</sup> Half Space Measurement. |   |  |



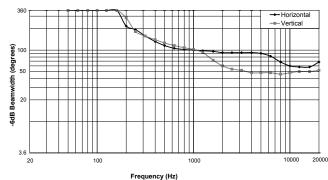
# Frequency Response & Impedance:

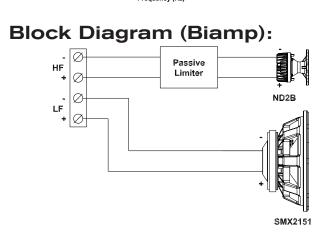


#### Vertical Off Axis Frequency Response (Up):

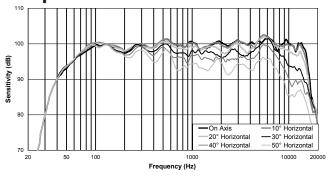


## **Beamwidth:**

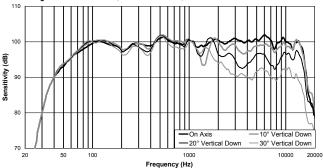




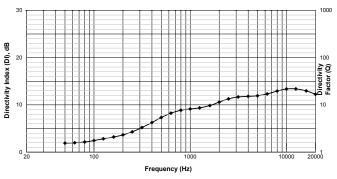
#### Horizontal Off Axis Frequency Response:



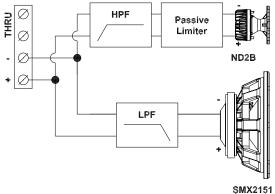
## Vertical Off Axis Frequency Response (Down):



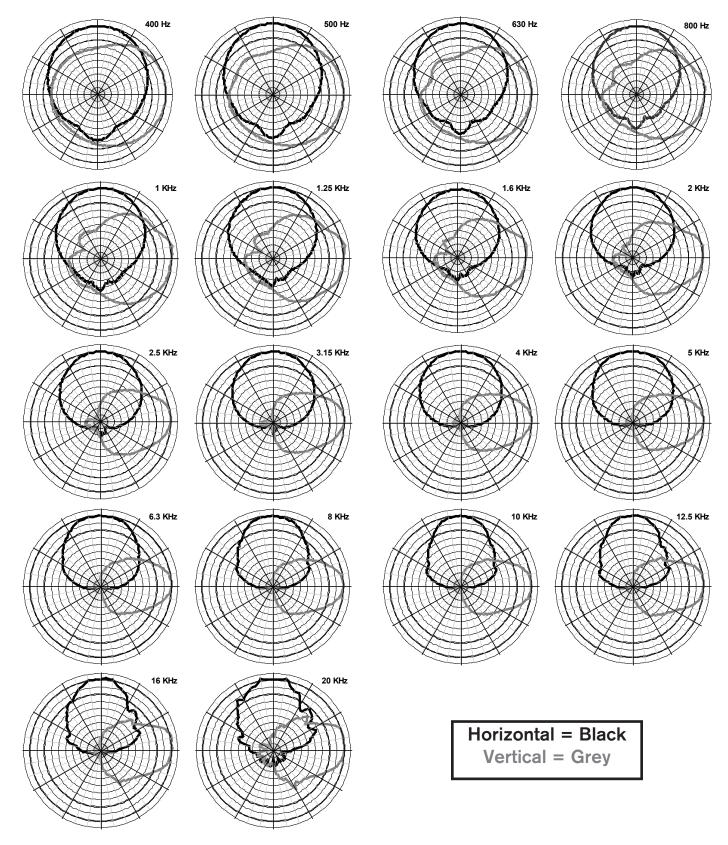
## **Directivity:**



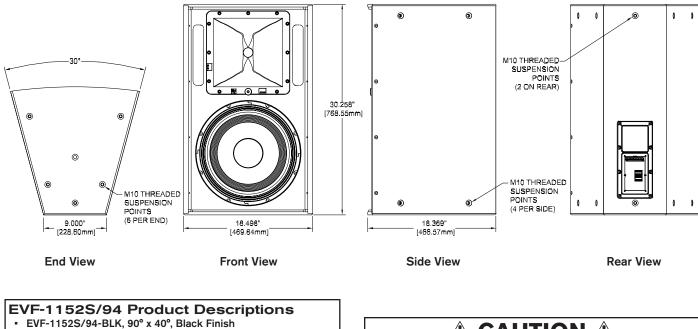
## Block Diagram (Passive):



# Polar Plots (1/3 Octave):



#### **Dimension Drawings:**



- EVF-1152S/94-WHT, 90° x 40°, White Finish
- EVF-1152S/94-PIB, 90° x 40°, Black Finish, Weather Resistant
- EVF-1152S/94-PIW, 90° x 40°, White Finish, Weather Resistant EVF-1152S/94-FGB, 90° x 40°, Black Finish, Weather Resistant Fiberglass
- EVF-1152S/94-FGW, 90° x 40°, White Finish, Weather Resistant Fiberglass



This EVF Loudspeaker should be suspended overhead only in accordance with the procedures and limitations specified in the EVF/EVH Users Manual and possible manual update notices. This system should be suspended with certified rigging hardware by an authorized rigging professional and in compliance with local, state, and federal overhead suspension ordinances.

#### Performance Match

- EVF-1122S/64, 60° x 40° Coverage
- EVF-1122S/66, 60° x 60° Coverage •
- EVF-1122S/94, 90° x 40° Coverage
- EVF-1122S/96, 90° x 60° Coverage
- EVF-1122S/99, 90° x 90° Coverage
- EVF-1122S/126, 120° x 60° Coverage
- EVF-1152S/43, 40° x 30° Coverage
- EVF-1152S/64, 60° x 40° Coverage
- EVF-1152S/66, 60° x 60° Coverage
- EVF-1152S/96, 90° x 60° Coverage
- EVF-1152S/99, 90° x 90° Coverage
- EVF-1121S, 12" Bass Element
- EVF-1151S, 15" Bass Element
- EVF-1181S, 18" Bass Element
- CPS2.9, 120V Power Amplifier, 2 x 900W
- CPS2.12, 120V Power Amplifier, 2 x 1200W
- CPS4.5, 120V Power Amplifier, 4 x 500W
- CPS4.10, 120V Power Amplifier, 4 x 1000W

#### Accessories

- CDNL4, Cover Plate, Dual NL4
- CSG, Cover Plate, Single Gland Nut
- CDG, Cover Plate, Dual Gland Nut
- TK-150, 70V Transformer, 150W
- HRK-1B, Horiz. Rigging Kit, EVF, Black
- HRK-1W, Horiz. Rigging Kit, EVF, White
- HRK-2B, Horiz. Rigging Kit, EVF-SUB, Black
- HRK-2W, Horiz. Rigging Kit, EVF-SUB, White
- VRK-1B, Vert. Rigging Kit, EVF, Black
- VRK-1W, Vert. Rigging Kit, EVF, White .
- VRK-2B, Vert. Rigging Kit, EVF-SUB, Black .
- VRK-2W, Vert. Rigging Kit, EVF-SUB, White
- EVF-UB-BLK, U-Bracket Kit, EVF, Black
- EVF-UB-WHT, U-Bracket Kit, EVF, White

# Electro-Voice<sup>®</sup>

12000 Portland Avenue South, Burnsville, MN 55337 Phone: 952/884-4051. Fax: 952/884-0043

www.electrovoice.com

© Bosch Communications Systems 05/2011 Part Number F.01U.196.178 Rev 02

U.S.A. and Canada only. For customer orders, contact Customer Service at: 800/392-3497 Fax: 800/955-6831 Europe, Africa, and Middle East only. For customer orders, contact Customer Service at:

+ 49 9421-706 0 Fax: + 49 9421-706 265

- Other International locations. For customer orders, Contact Customer Service at:
  - + 1 952 884-4051 Fax: + 1 952 887-9212

For warranty repair or service information, contact the Service Repair department at: 800/685-2606

For technical assistance, contact Technical Support at: 866/78AUDIO